

SSPM's

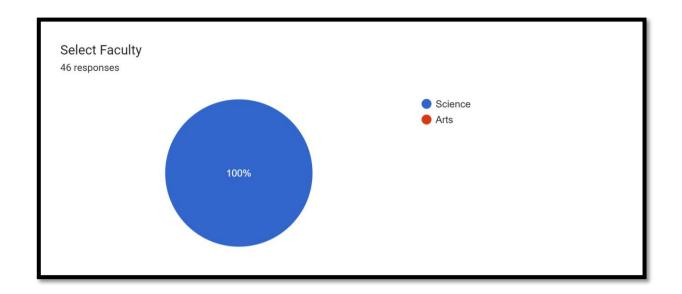
Rani Laxmibai Mahavidyalaya,Parola

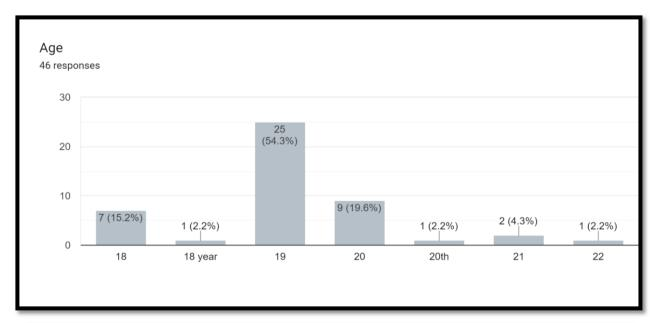


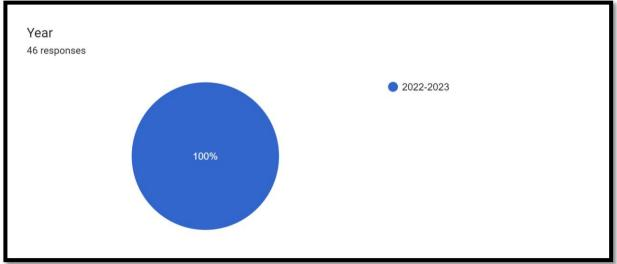
ReportOn

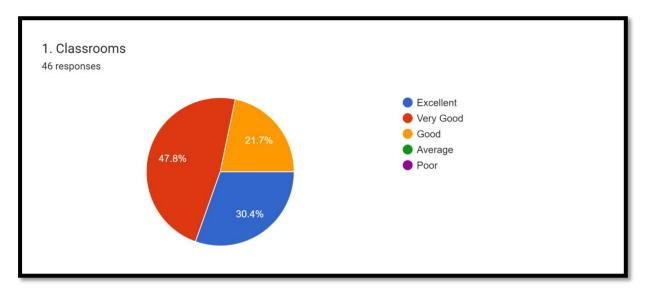
Student Feedback About Infrastructure Feedback Analysis And Action Taken Report (2022-2023)

Student's Feedback About Infrastructure

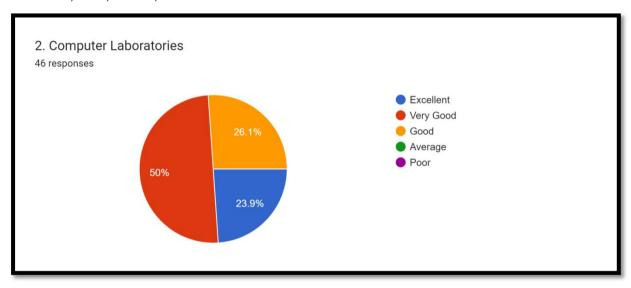




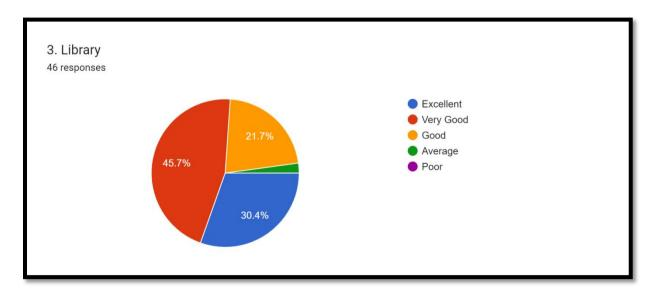




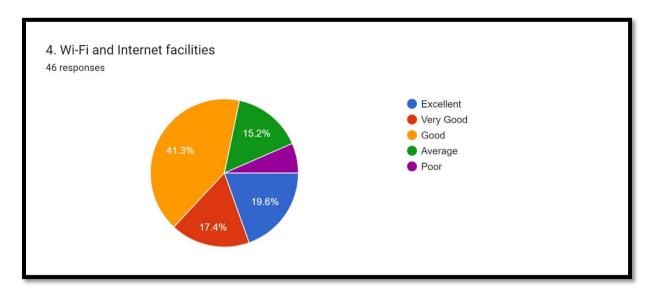
From the graph it is observed that 78.2% students responses that well classrooms with all facilities such as benches, fans, tubes, ventilation etc.



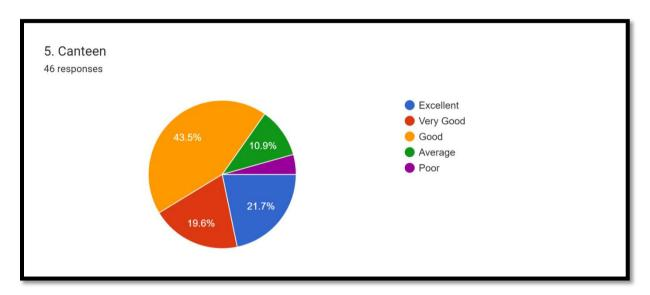
From the graph it is observed that 99% students responses that well computer laboratories with internet, Wi-Fi, Projector, well configure computers etc.



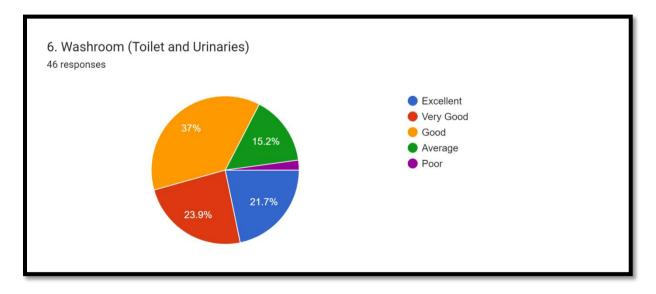
From the graph it is observed that 97.8% students responses that well library with all subjective text books and reference books, Wi-Fi facilities, drinking water, reading room etc.



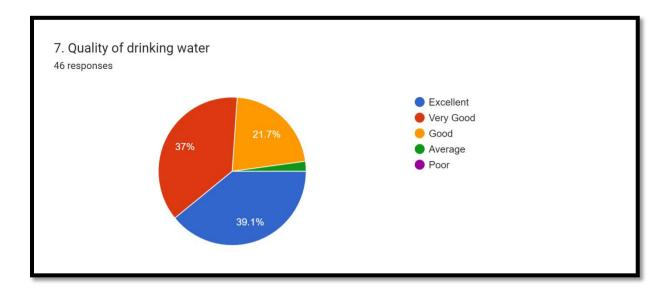
From the graph it is observed that 78.3% students responses that on demand Wi-Fi facilities are available



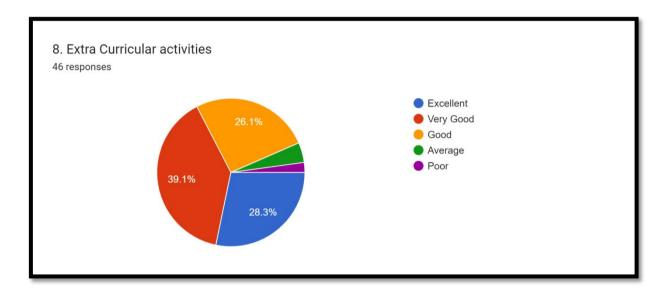
From the graph it is observed that 84.8% students responses that well canteen is available with quality food



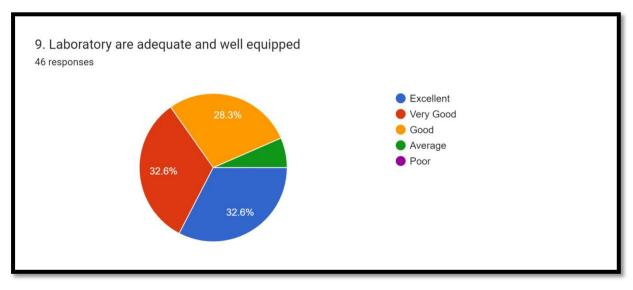
From the graph it is observed that 82.6% students responses that clean washrooms are available



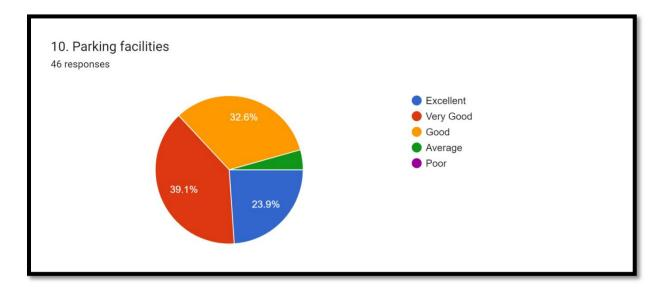
From the graph it is observed that 97.5% students responses that R.O. drinking water is available



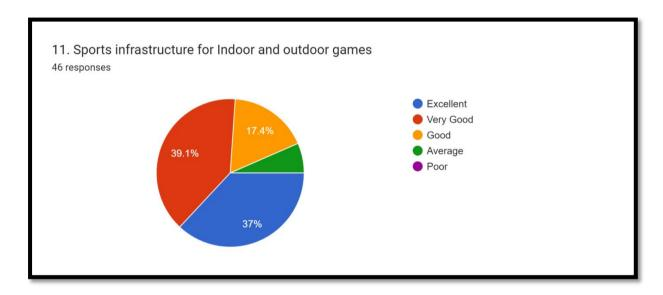
From the graph it is observed that 93.5% students responses that college arranged number of extracurricular activities for personality development



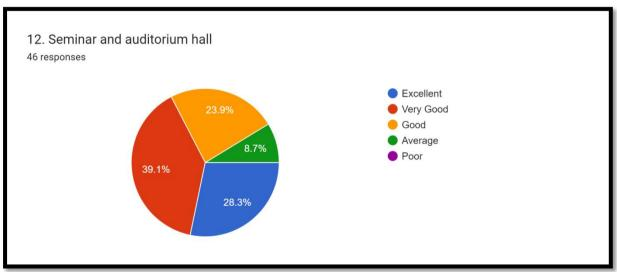
From the graph it is observed that 93.5% students responses that laboratory are adequate and well equipped



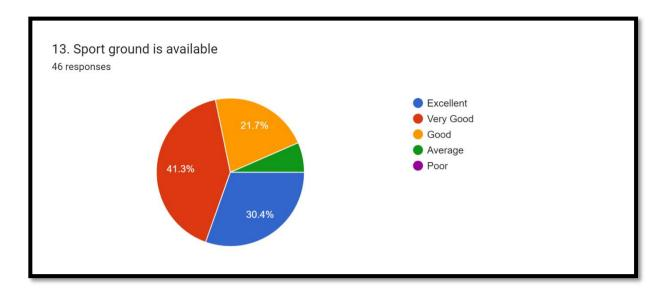
From the graph it is observed that 95.6% students responses that well parking facility in the college campus



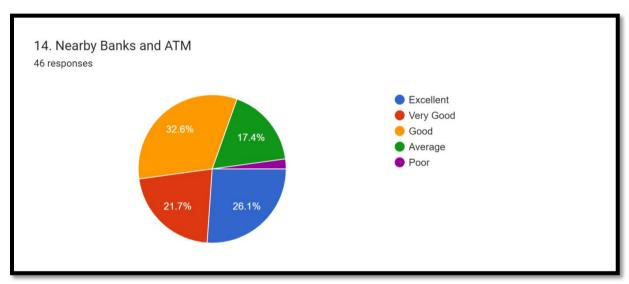
From the graph it is observed that 93.5% students responses that sports infrastructure for indoor and outdoor games is well



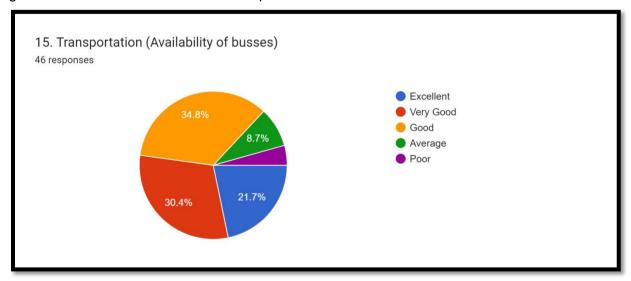
From the graph it is observed that 91.3% students responses that in the college at well seminar hall and auditorium hall for various programs



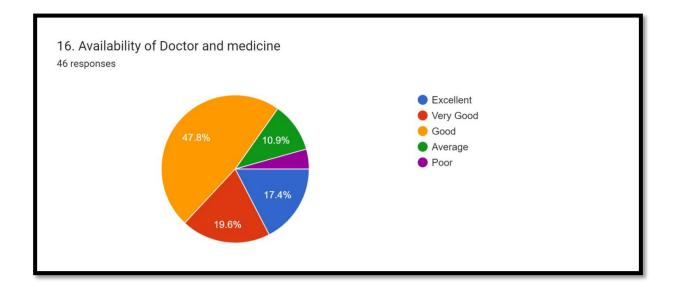
From the graph it is observed that 94.4% students responses that sport ground is very large and available to all students



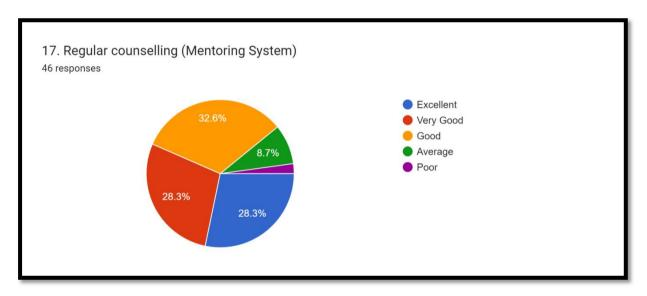
From the graph it is observed that 80.4% students responses that nearby the college number of government banks and ATMs also cooperative banks are available



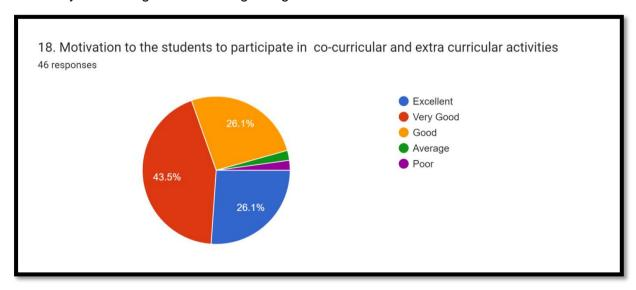
From the graph it is observed that 86.9% students responses that our college is situated in heart of city near bus stand and market. Therefore all transport facility is easily available.



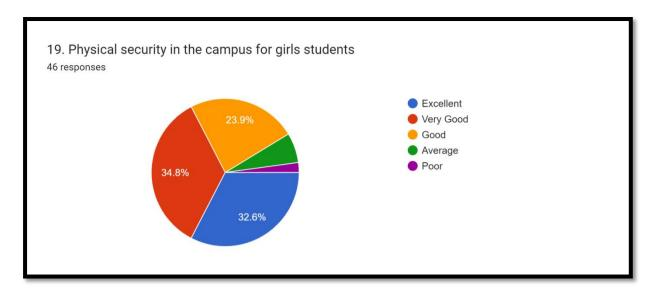
From the graph it is observed that 84.8% students responses that nearby the college number of hospitals and medical store. The college make MOUs with cottage hospital, private doctor and ambulance for provide emergency medical service



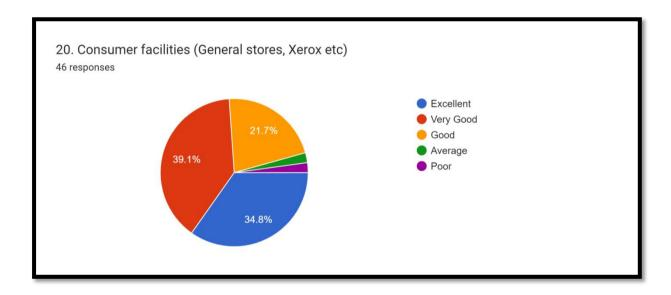
From the graph it is observed that 89.2% students responses that in the college established well mentor mentee system to regular counseling and guidance.



From the graph it is observed that 95.7% students responses that college teacher motivate to the students to participate co curriculum and extra curriculum activities for personality development.



From the graph it is observed that 91.3% students responses that in the college number of CCTV Cameras installed at various corners and departments, security guards, wall compound, girls common room, Gate etc.



From the graph it is observed that 95.6% students responses that in the college own consumers with Xerox, phone, notebooks, journals etc. are available.

Action Taken Report:

The stakeholder's responses were analysed to prepare summarized report which was communicated with management members, IQAC and Principal